NATIONAL CREDIT UNION SHARE INSURANCE FUND



PRELIMINARY & UNAUDITED FINANCIAL HIGHLIGHTS August 31, 2023



EUGENE H. SCHIED CHIEF FINANCIAL OFFICER

MANAGEMENT OVERVIEW August 31, 2023

Balance Sheets

Receivables from Asset Management Estates, Net is \$69.9 million; it is comprised of natural person credit unions and corporate credit unions.

Insurance and Guarantee Program Liabilities related to Reserves are \$204.1 million; \$6.6 million is for specific reserves for natural person credit unions, and \$197.5 million is for general reserves.

Statements of Net Cost

For the month ended August 31, 2023, the fund had a net income of \$19.1 million. The fund recognized gross revenues of \$38.3 million and total operating expenses of \$19.2 million. The fund did not recognize any insurance loss expense during the month of August 2023.

BALANCE SHEETS As of August 31, 2023 and 2022 (Dollars in Thousands)

	August 2023		August 2022		
ASSETS					
INTRAGOVERNMENTAL ASSETS					
Fund Balance with Treasury	\$	26,571	\$	26,189	
Investments, Net - U.S. Treasury Securities		20,404,421		19,921,668	
Accrued Interest Receivable - Investments		69,981		78,393	
Accounts Receivable - Due from the NCUA Operating Fund		766		2,222	
Advances and Prepayments		15,948		13,613	
Total Intragovernmental Assets	20,517,687			20,042,085	
WITH THE PUBLIC ASSETS					
Advances and Prepayments	1,469		676		
Receivables from Asset Management Estates (AMEs), Net*	69,897		78,964		
Total with the Public Assets	71,366		79,640		
TOTAL ASSETS	\$	20,589,053	\$	20,121,725	
LIABILITIES					
INTRAGOVERNMENTAL LIABILITIES					
Accounts Payable - Due to the NCUA Operating Fund	\$	-	\$	19	
Total Intragovernmental Liabilities		-		19	
WITH THE PUBLIC LIABILITIES					
Accounts Payable		2,369		2,561	
Insurance and Guarantee Program Liabilities*		204,059		168,625	
Other Liabilities	214		745		
Total with the Public Liabilities		206,642		171,931	
TOTAL LIABILITIES		206,642		171,950	
NET POSITION					
Cumulative Results of Operations	3,520,758		3,577,969		
Contributed Capital		16,861,653		16,371,806	
Total Net Position		20,382,411		19,949,775	
TOTAL LIABILITIES AND NET POSITION	\$	20,589,053	\$	20,121,725	

* Receivable from AMEs, Net and Insurance and Guarantee Program Liabilities lines are generally updated quarterly.

STATEMENTS OF NET COST For the periods ended August 31, 2023 and 2022 (Dollars in Thousands)

	August 2023	Year-to-Date August 2023	Year-to-Date August 2022
GROSS COSTS			
Operating Expenses*	\$19,230	\$153,136	\$134,779
Provision for Insurance Losses			
Reserve Expense (Reduction)	-	20,002	7,506
AME Receivable Bad Debt Expense	-	(21,778)	(51,864)
Total Provision for Insurance Losses	·	(1,776)	(44,358)
Other Losses	-	9	150
Total Gross Costs	19,230	151,369	90,571
LESS EXCHANGE REVENUES			
Other Revenue	(54)	(190)	(429)
Total Exchange Revenues	(54)	(190)	(429)
TOTAL NET COST/(INCOME) OF OPERATIONS	19,176	151,179	90,142
LESS NON-EXCHANGE REVENUES			
Interest Revenue - Investments	(38,283)	(267,121)	(179,434)
Total Non-Exchange Revenues	(38,283)	(267,121)	(179,434)
TOTAL NET COST/(INCOME) INCLUDING NON-EXCHANGE REVENUES	\$(19,107)	\$(115,942)	\$(89,292)

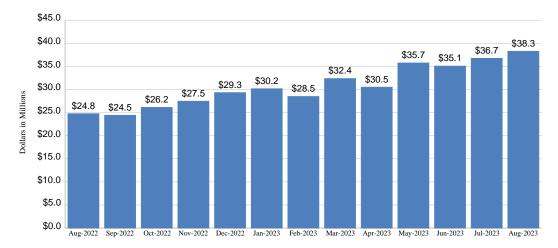
*National Credit Union Share Insurance Fund operating expenses are an allocation of total NCUA operating expenses, as determined by the overhead transfer rate set by the Board.

STATEMENTS OF CHANGES IN NET POSITION For the periods ended August 31, 2023 and 2022 (Dollars in Thousands)

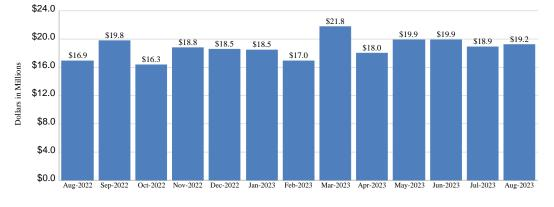
	August 2023	August 2022
CUMULATIVE RESULTS OF OPERATIONS		
Beginning Balances	\$3,258,998	\$4,780,200
Non-Exchange Revenue		
Interest Revenue - Investments	267,121	179,434
Net Unrealized Gain/(Loss) - Investments	145,818	(1,291,523)
Net Income /(Cost) of Operations	(151,179)	(90,142)
Change in Cumulative Results of Operations	261,760	(1,202,231)
CUMULATIVE RESULTS OF OPERATIONS	3,520,758	3,577,969
CONTRIBUTED CAPITAL		
Beginning Balances	16,916,436	15,783,657
Change in Contributed Capital	(54,783)	588,149
CONTRIBUTED CAPITAL	16,861,653	16,371,806
NET POSITION	\$20,382,411	\$19,949,775
NET POSITION BREAKDOWN		
Credit Union Contributed Capital	\$16,861,653	\$16,371,806
Retained Earnings	5,040,214	4,894,911
Total Net Position Without Unrealized Gain/ (Loss)	21,901,867	21,266,717
Unrealized Gain/ (Loss) - Investments	(1,519,456)	(1,316,942)
NET POSITION	\$20,382,411	\$19,949,775

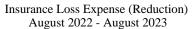
NATIONAL CREDIT UNION ADMINISTRATION SHARE INSURANCE FUND STATISTICAL INFORMATION August 31, 2023

Gross Income August 2022 - August 2023



Operating Expenses August 2022 - August 2023







INVESTMENT PORTFOLIO ACTIVITY August 31, 2023

